## DOWNTOWN IMPROVEMENTS: FUNDING OPTIONS



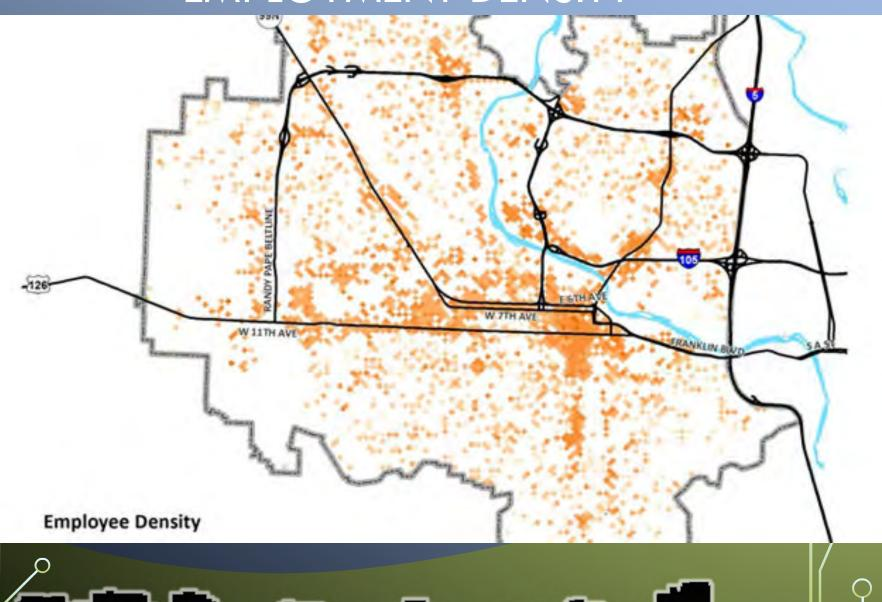


City Council January 20, 2016

## **TODAY**

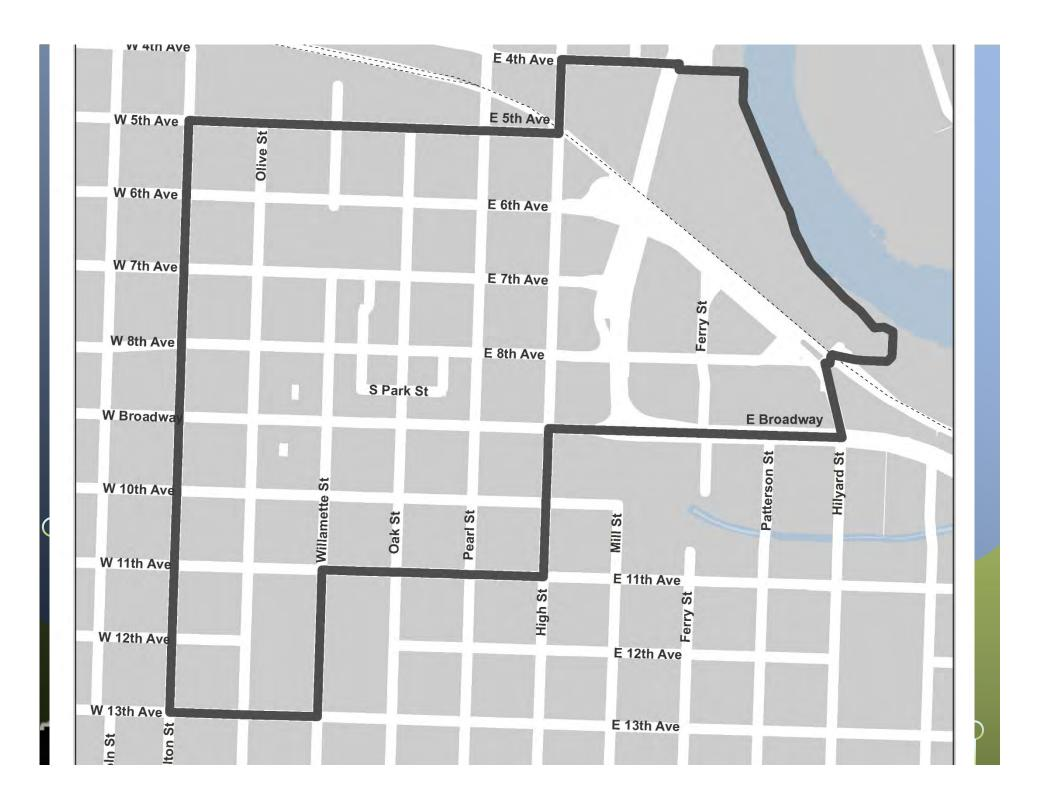
- Background Project Information
  - Follow-up Fiber Information
  - Example Park Blocks Scenarios
- Funding Options
- Questions

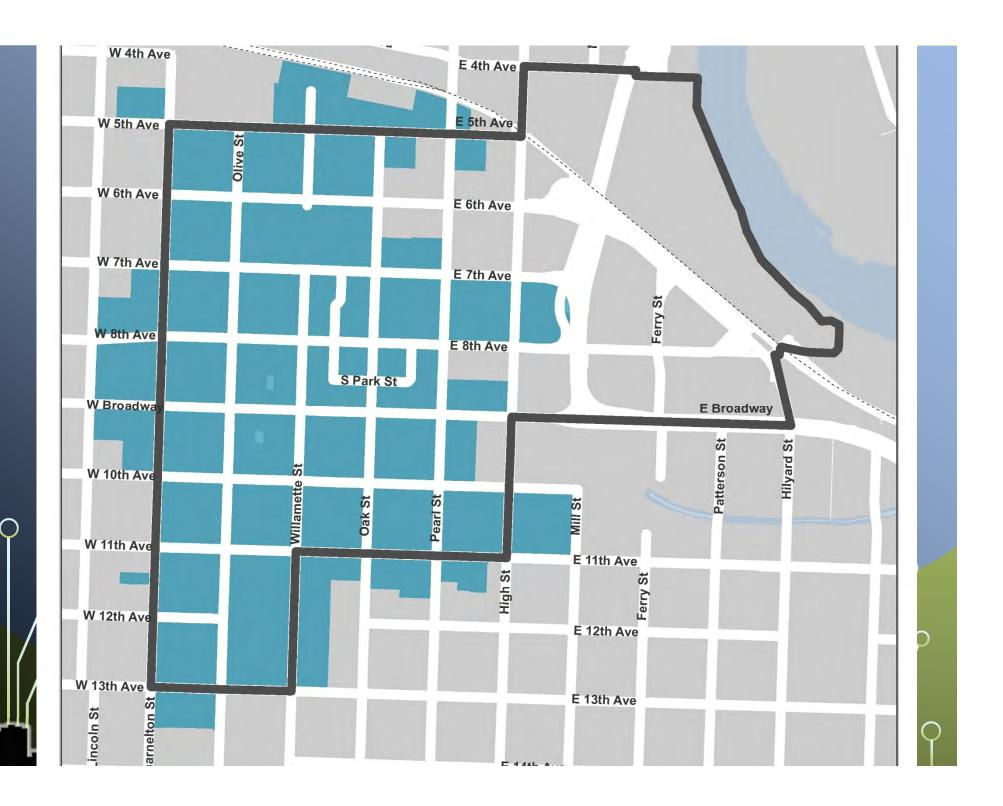
## EMPLOYMENT DENSITY











## Park Blocks Improvement Options



Programming and Management



Community Engagement



Spruce Up



Blank Slate



Park Blocks Plus



Other







## Programming & Management

Improves the Park Blocks through use

Minimizes capital costs

Depends on ongoing costs







## Programming & Management

Improves the Park Blocks through use

Minimizes capital costs

Depends on ongoing costs

\$100,000-200,000 capital \$100,000 annual







## Community Engagement

What do you want in your Town Square?

Reach out to the entire community

Assess needs of the Downtown Neighborhood







## Community Engagement

What do you want in your Town Square?

Reach out to the entire community

Assess needs of the Downtown Neighborhood

\$75,000-350,000



## Spruce Up

Targeted investment to address easily solved problems

Does not include Butterfly Lot




## Spruce Up

Targeted investment to address easily solved problems

Does not include Butterfly Lot

\$1-2 million



## Blank Slate

Comprehensive renovation


Reclaims Butterfly Lot

Includes permanent Farmers' Market

Integrates street design

Accessible

Kid feature



## Blank Slate

Comprehensive renovation

Reclaims Butterfly Lot

Includes permanent Farmers' Market

Integrates street design

Accessible

Kid feature

\$15-25 million



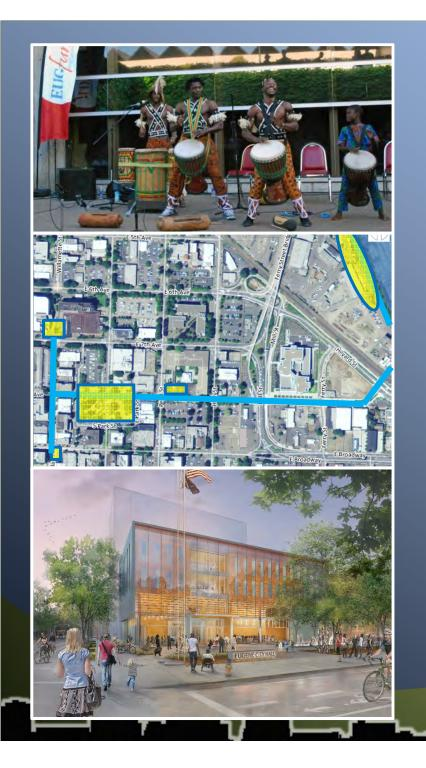
## Park Blocks Plus

System: downtown open space

Contextual

Complementary

Spaces and pathways



## Park Blocks Plus

System: downtown open space

Contextual

Complementary

Spaces and pathways

Cost depends on scope

# Other Types of use Scale of improvements Geographic scope Approach to conservation Cost

## Other

Types of use

Scale of improvements

Geographic scope

Approach to conservation

Cost

Cost depends on scope









## FUNDING OPTIONS – A STARTING POINT



## 1. GENERAL OBLIGATION BOND

#### What

- Voter approved
- Repaid with property taxes

#### -PRO

- New revenue source
- Community familiarity

#### -CON

- Unknown outcome; potential delays
- Other priority needs
- Increased tax

### 2. LOCAL OPTION LEVIES

#### What

- Voter approved
- Operations or capital
- 5 to 10 year period

#### **PRO**

- New revenue source
- Community familiarity

- Not ideal for long-term or capital expenses
- Unknown outcome; Potential delays
- Other priority needs
- Increased tax

## 3. GENERAL FUND

#### What

- General city revenue
- Applicable for ALL kinds of projects

#### **PRO**

No increase in taxes

#### CON

- Insufficient funds available for new items

## 4. TELECOM REGISTRATION/LICENSING FUND

#### What

- Fees and taxes from service providers
- Policies, programs and projects

#### **PRO**

Existing program

#### CON

Other priority needs

### 5. PARKS SDCS

#### What

- Fees from new development
- Park construction and rehab based on approved project list

#### **PRO**

Park Blocks expansion and children's playground on project list

- No funds available based on priority ranking
- Other park improvements would need to be added to the SDC project list

### 6. INCREASE TRANSIENT ROOM TAX

#### What

- Fees from overnight stays in the city
- Promotion & development of tourism/visitor programs

#### **PRO**

Existing program

- Coordinated with Springfield for competitive balance
- Adds lodging costs impact other downtown goals
- State considering doing this already for 2021

## 7. DOWNTOWN URBAN RENEWAL

#### What

 Capital for Park Blocks improvements to benefit Farmers' Market

#### **PRO**

- No increase in taxes
- Funds available

#### CON

Limited funds for permanent home solution

## 8. EXTEND DOWNTOWN DISTRICT

#### What

- Capital & program administration
- Core area of downtown

#### **PRO**

No increase in taxes

- Requires plan amendment
- Only for projects within the boundary
- Continues redistribution of taxes

## 9. RIVERFRONT URBAN RENEWAL

### What

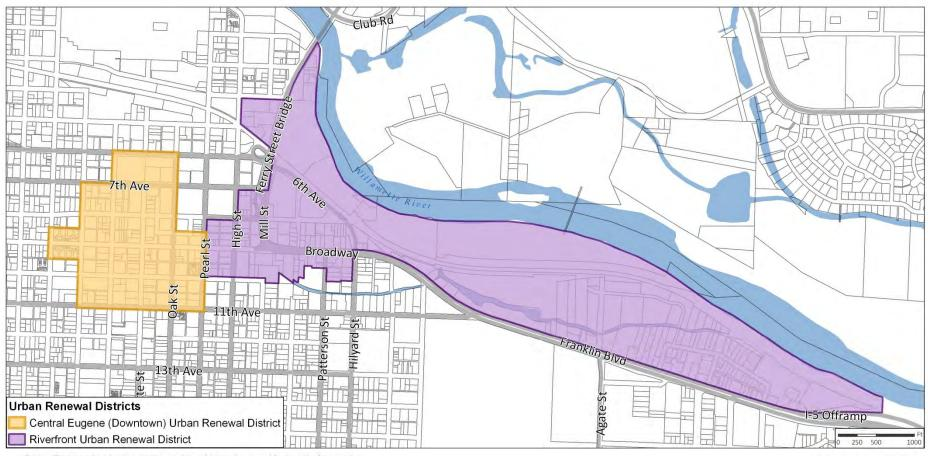
- Capital & program administration
- Riverfront area

#### **PRO**

No increase in taxes

- Only for projects within the boundary
- Other priority needs (EWEB redevelopment)
- Continues redistribution of taxes

## URBAN RENEWAL DISTRICTS



Caution: This map is based on imprecise source data, subject to change, and for general reference only.



## 10. GRANTS & DONATIONS

#### What

- Federal, state, private grants
- Donations

#### **PRO**

— Non-City funds

- Unknown outcome
- Limited eligible uses

## 11. ADJUST DOWNTOWN SERVICE DISTRICT

#### What

Fees from property owners

#### **PRO**

Existing program

#### CON

Adds costs passed on to tenants as higher rent

## 12. PRIVATE FUNDS

#### What

- Contributions from property owners
- Required, optional, or voluntary payment

#### **PRO**

- Non-City funds

#### CON

Adds costs for property owners and tenants

	High-Speed	Park Block
	Fiber	Improvements
City		
GO Bond	X	X
Local Option Levy (operating or capital)	X	X
General Fund	X	X
Telecom Registration/Licensing Fund	X	
Parks SDCs		X
Increased Transient Room Tax		Χ
Urban Renewal Agency		
Existing Downtown Urban Renewal (Farmers' Mkt only)		X
Extend Downtown Urban Renewal	X	X
Riverfront Urban Renewal	X	"park blocks plus"
Other		
Grants & Donations (e.g. Road Capital Fund; Fiber grant)	X	X
Adjustments to Downtown Service District		X
Private Funds	X	
New Ideas from Work Session		